



Dual Technology

Humidity/PIR Motion Sensor

Model No.: DWHOS



Description:

Enerlites is proud to present DWHOS, the first two-in-one device that combines PIR (Passive Infrared) sensor to detect motion and humidity sensor to monitor humidity levels in room. The humidity sensor controls fan by automatically detecting the excess humidity levels in damp areas, such as bathrooms or spas, and activates the ventilation fan to turn on when the condensation is present and to turn off when it is dry. This device helps eliminate mold and mildew from growing by being equipped with moisture sensor to automatically detect humidity levels, which provides a more comfortable and welcoming environment.

Features:

- Turn lights & fan ON/OFF automatically
- Manual ON / automatically OFF
- Includes humidity and ambient light level adjustment
- Time Delay is adjustable from 15 seconds to 30 minutes
- Humidity sensor prevent the growth of mold by triggering ventilation fan
- The sensor will continue to operate the fan for the minimum time set oruntil there is a reduction in room humidity
- Can be manually controlled for immediate ventilation needs
- Replace single pole switch for fan/light control combination
- Great for bathrooms, basements, laundry rooms, and home spas
- Interchangeable face cover color available

Specifications:

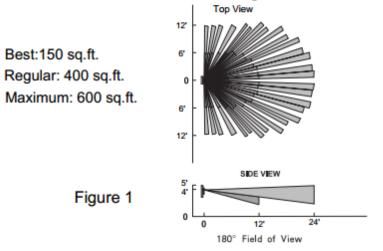
Voltage	120 Vac, 60 Hz
Incandescent	500W
Fluorescent	400VA
LED	150W
Maximum fan load	1/4 HP,3Amp
Time Delay	15 Seconds-30 Minutes
Light Level	0-20FC
Humidity range	45%-80% RH
PIR coverage	600sa.ft

Testing & Code Compliance

- UL/CUL Listed
- US Patent Pending
- California Title 24

Coverage Area:

The coverage range of DWHOS is illustrated and specified in Figure 1. The diagram shows the motion detection area with small motion detection closer to the sensor. Barriers within the space which blocks the line-of-sight to the sensor detector will decrease the coverage area.



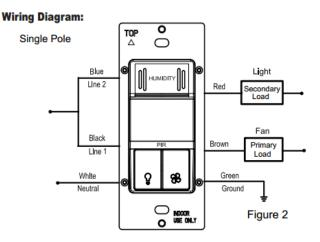
Installation & wiring:

Install the product as illustrated to the right, connects the following wires; green lead to ground, black and blue lead to hot, brown lead to fan, red lead to light, and white lead to neutral.

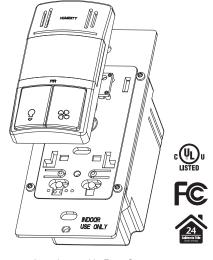
Factory Default and Quick Installation Mode

Mode	Time delay	Photocell	Humidity	LED indicator
Factory Default	15S	5FC	Medium	Blinking
Quick Installation	30Min	disable	Medium	Solid

Press and hold Light and Fan buttons for 10 seconds until green LED light is on, switching the mode between Factory Default and Quick Installation.



Neutral wire is required for operation



Interchangeable Face Cover

Enerlites Inc.

www.enerlites.com Version: 1.0

Phone: 949-756-0536 Fax: 949-756-0528 e-mail: sales@enerlites.com Date: 01/20/2016